

City of Mora Kanabec County, Minnesota Meeting Agenda Public Utilities Commission

Mora City Hall 101 Lake St. S Mora, MN 55051

Monday, October 25, 2021

3:00 PM

Mora City Hall

- 1. Call to Order
- 2. Roll Call
- **3.** Adopt Agenda (No item of business shall be considered unless it appears on the agenda for the meeting. Council members may add items to the agenda prior to adoption of the agenda.)
- **4. Consent Agenda** (Those items listed under Consent Agenda are considered to be routine by the City Council and will be acted upon by one motion under this agenda item. There will be no separate discussion of these items, unless a Council Member so requests, in which event, the item will be removed from the consent agenda and considered immediately after the adoption of the consent agenda.)
 - a. Regular Meeting Minutes September 20, 2021
 - b. September 2021 Claims
- 5. Open Forum (Individuals may address the council about any item not contained on the regular agenda. There is a maximum of fifteen (15) minutes set aside for open forum. A maximum of three (3) minutes is allotted per person. The City Council will take no official action on items discussed at the forum, with the exception of referral to staff for future report.)
- 6. Special Business

None

7. New Business

a. Proposed 2022 Budget and Utility Rates

8. Old Business

a. Housing & Redevelopment Authority of Mora/City of Mora Update

9. Communications

- a. Quarterly Sewer Report
- b. Quarterly Electric Vehicle Charging Report
- c. Quarterly Utility Billing and Adjustments Report

10. Reports

- a. Public Utilities General Manager
- b. Public Works Director
- c. Commissioner Baldwin
- d. Commissioner Christianson
- e. Chair Ardner

11. Adjournment

Pursuant to due call and notice thereof, Commissioner Ardner called to order the regular meeting of the Mora Public Utilities Commission at 3:00 PM on Monday, September 20, 2021, in the city hall council chambers.

- 2. Roll Call: Present: Commissioners Greg Ardner, Brett Baldwin, and Ryan Christianson Absent: None
 Staff Present: Utilities General Manager Lindy Crawford, Public Works Director Joe Kohlgraf, Utility Billing Clerk Jessica Bliss, and Administrative Service Director Natasha Segelstrom.
- **3.** Adopt Agenda: Utilities General Manager Crawford requested the addition of item 4d. Letter of Resignation to the consent agenda. MOTION made by Baldwin, seconded by Christianson, and unanimously carried by the PUC to approve the agenda as amended.
- **4. Consent Agenda:** MOTION made by Christianson, seconded by Baldwin, and unanimously carried by the PUC to approve the consent agenda as presented.
 - a. Regular Meeting Minutes August 16, 2021
 - **b.** August 2021 Claims
 - c. WWTP Project final payment
 - **d.** Letter of Resignation- Water Wastewater Operator II
- 5. Open Forum: No one spoke at open forum.
- **6. Special Business:** There were no special business items to discuss.

7. New Business:

a. Electric Cost of Service and Rate Design Study: Dave Berg of Dave Berg Consulting LLC presented the electric rate study and provided recommendations based on current rates. Berg explained a five-year study analyzed existing rates and performance based on revenues and expenses. The assumption that the largest expense of purchased power from Southern Minnesota Municipal Power Agency should not change during the analysis. Residential sales would have a slight increase and the new high school in 2023 would also increase sales. Ardner questioned the usage calculations for the school as there would also be a loss from the existing high school. Berg explained the new school is larger and the usage would have more kilowatt power. Additional expenses projected included added line worker employees to support the electric department.

Based on existing rates, a slight decrease due to depreciation would occur at the end of the study period but would not raise concern as the Electric Fund is very well funded. Berg commended the strong financial position and did not recommend a rate increase at this time.

The electric cost of service presented a range of costs amongst customer classes. When comparing cost and revenues. Berg recommended a slight reduction in small general services and a slight increase in large general services to align revenues and allocated costs with service classification. He recommended 2.7% decrease for small general service and recommended 1.8% increase for large general service. Based on customer classification, an increase to customer charge for medium general service and large general service was recommended. General service energy charge presented a larger differential than warranted and Berg recommended per class adjustments on cost to serve basis. Observing electrical rates for residential and utility owned street lights did not present a rate increase. It was recommended that utility rates be lowered and match energy rates of customer owned street lights.

Public Utilities Commission September 20, 2021

The proposed rates would not change the overall revenue received. Small increases and decreases would be experienced among certain customers, according to Berg.

Potential increase in capital requirements for distribution system improvements during 2022-2031 could increase as much as \$1.1 million during the rate study period. If no rate adjustments were made during the rate study period, reserves funds would reduce, however funds would still exceed 100% of annual operating expenses. With capital improvements, Berg still dd not recommend rate changes.

MOTION made by Christianson and seconded by Baldwin, and unanimously carried by the PUC to accept the electric cost of service and rate design study.

- 8. Old Business: There were no old business items to discuss.
- **9. Communications:** The following communications were reviewed.
 - a. Utility Billing Monthly Report August 2021
 - b. Utility Billing Adjustment Report August 2021: Bliss reported two adjustments for customers during this billing period. Crawford asked the PUC if the monthly reports could be brought forward quarterly, to align with the EVCS reports. A consensus amongst the PUC was made to have the reports presented to the PUC quarterly.

10. Reports:

- a. Public Utilities General Manager: Crawford reported City Hall would be hosting an open house for Public Power Week, staff were looking forward to the event. MMU customers would be eligible for a drawing along with an LED lightbulb, pollinator seed packets and MMU clip clips. Requesting the members of the PUC to volunteer on Crawford reported a proposal from SEH would be brought to City Council for a 2022 street reconstruction project for North Grove Street. The street had been identified as an area in the July joint budget meeting as a priority. If the council were to accept the proposed, a feasibility study would take place. Street, curb, and stormwater, but also water and sewer would be included in the project.
- **b.** Public Works Director: Kohlgraf reported the bucket truck purchased is projected to arrive the next week. Electrical wire around the new school had been laid and termination and scheduled installation for transformers was pushed back to October 14, 2021.
- c. Commissioner Baldwin: Nothing new to report.
- d. Commissioner Christianson: Nothing new to report.
- e. Chairperson Ardner: Nothing new to report
- **11. Adjournment:** MOTION made by Baldwin, seconded by Christianson, and unanimously carried by the PUC to adjourn at 3:31pm.

Chair		
Secretary	 	

CHECK #	Search Name	Fund Descr	Dept Descr	Last Dim Descr	Comments	Amount
CHECK # 000841 CC	MPLETE MERCHANT SOLU	TIONS				
000841 000841 000841	COMPLETE MERCHANT COMPLETE MERCHANT COMPLETE MERCHANT OMPLETE MERCHANT SOLU	ELECTRIC FUN WATER FUND SEWER FUND	ELECTRIC ADMINIST WATER ADMINISTR SEWER ADMINISTR	Payment Processing E	CREDIT CARD PYMT PROCESSI CREDIT CARD PYMT PROCESSI CREDIT CARD PYMT PROCESSI	\$366.00 \$183.00 \$183.00 \$732.00
CHECK # 000842 MC	ORA MUNICIPAL UTILITIES					
000842 000842 000842 000842 000842 000842 000842 000842 000842 000842 000842	MORA MUNICIPAL UTILI	ELECTRIC FUN ELECTRIC FUN WATER FUND WATER FUND WATER FUND WATER FUND WATER FUND SEWER FUND SEWER FUND SEWER FUND	GENERATION & PO GENERATION & PO GENERATION & PO WATER SUPPLY WATER TREATMENT WATER TREATMENT WATER DISTRIBUTI WATER DISTRIBUTI WATER DISTRIBUTI SEWER LIFT STATIO SEWER LIFT STATIO WASTEWATER TREA	Storm Water Sewer Water Electricity Storm Water Electricity Storm Water Storm Water Electricity Storm Water Electricity Electricity Electricity Water	UTILITIES	\$18.35 \$21.27 \$137.52 \$1,016.57 \$23.12 \$931.37 \$11.56 \$12.91 \$41.49 \$11.56 \$672.47 \$3,405.89 \$128.34
000842	MORA MUNICIPAL UTILI	SEWER FUND	WASTEWATER TREA	Storm Water	UTILITIES	\$23.79
CHECK # 000842 MC	DRA MUNICIPAL UTILITIES					\$6,456.21
CHECK # 000843 ON	ILINE COLLECTIONS					
000843 CHECK # 000843 ON	ONLINE COLLECTIONS	ELECTRIC FUN	ELECTRIC ADMINIST	Cust UB/Collection	NEW UB CUSTOMER CREDIT C	\$59.70 \$59.70
CHECK # 000845 MN	DEPT OF REVENUE					
000845 000845 000845 000845 000845 000845 000845 000845 CHECK # 000845 MN		ELECTRIC FUN ELECTRIC FUN ELECTRIC FUN ELECTRIC FUN ELECTRIC FUN ELECTRIC FUN	GENERATION & PO GENERATION & PO GENERATION & PO ELECTRIC DISTRIBU ELECTRIC DISTRIBU ELECTRIC DISTRIBU ELECTRIC DISTRIBU ELECTRIC ADMINIST	·	SALES & USE TAX PYMT-AUGU	\$29,349.00 \$3.00 \$6.00 \$1.00 \$1.00 \$3.00 \$4.00 \$100.00 \$4.00 \$1,336.00 \$30,807.00
000847 000847 000847 000847 CHECK # 000847 PA	PAYLIANCE PAYLIANCE PAYLIANCE	ELECTRIC FUN WATER FUND SEWER FUND	ELECTRIC ADMINIST WATER ADMINISTR SEWER ADMINISTR	Payment Processing E	E-CHECK PYMT PROCESSING F E-CHECK PYMT PROCESSING F E-CHECK PYMT PROCESSING F	\$41.50 \$20.75 \$20.75 \$83.00
CHECK # 000848 SM	IMPA					
000848 CHECK # 000848 SM	SMMPA IMPA	ELECTRIC FUN		Accounts Payable	POWER PURCHASED	\$400,902.03 \$400,902.03
CHECK # 000850 NE 000850 000850 000850	NEIGHBORHOOD NATIO	ELECTRIC FUN ELECTRIC FUN	ELECTRIC ADMINIST	Bad Debts/NSF Check	MONTHLY UB ACH FILE FEE MONTHLY RETURNED CHECK MONTHLY BUSINESS ONLINE	\$30.00 \$10.00 \$10.00

CHECH		Fund	Dash Dasan	Last		<u>.</u>
CHECK # 000850	Search Name NEIGHBORHOOD NATIONAL	Descr BANK	Dept Descr	Dim Descr	Comments	Amount \$50.00
CHECK # 000852	NEIGHBORHOOD NATIONAL	BANK				φ50.00
00085		ELECTRIC FUN	ELECTRIC ADMINIST	Bad Debts/NSF Check	NSF CHARGE BACK FEE-TAMSE	\$10.00 \$10.00
CHECK # 057114	GRIDOR CONSTRUCTION IN	С				
05711 05711 05711 CHECK # 057114	GRIDOR CONSTRUCTIO	SEWER FUND SEWER FUND		Fixed Assets Construction in Progre Contracts Payable - R	WWTP FINAL PAY REQUEST # WWTP FINAL PAY REQUEST # WWTP FINAL PAY REQUEST #	\$20,000.00 -\$20,000.00 \$20,000.00 \$20,000.00
CHECK # 057118	MIDCO					
05711 05711 05711 CHECK # 057118	B MIDCO B MIDCO	ELECTRIC FUN WATER FUND SEWER FUND	ELECTRIC ADMINIST WATER ADMINISTR SEWER ADMINISTR	Telephone Telephone Telephone	PHONE/INTERNET PHONE/INTERNET INTERNET	\$128.02 \$181.26 \$270.00 \$579.28
CHECK # 057126	BERG, DAVID A-CONSULTIN	3				
05712 CHECK # 057126	BERG, DAVID A-CONSUL BERG, DAVID A-CONSULTIN		ELECTRIC ADMINIST	Professional Services -	ELECTRIC RATE STUDY PYMT	\$5,100.80 \$5,100.80
CHECK # 057131	MORA PUBLIC SCHOOLS					
05713 CHECK # 057131	MORA PUBLIC SCHOOLS MORA PUBLIC SCHOOLS	ELECTRIC FUN	ELECTRIC ADMINIST	Office Supplies	BULK COPY PAPER	\$272.50 \$272.50
CHECK # 057133	R & G WALDHALM CONTRAC	TORS INC				
05713 CHECK # 057133	R & G WALDHALM CONT R & G WALDHALM CONTRAC		ELECTRIC DISTRIBU	Maint of Underground	PLOW & TRENCH CABLE ON C	\$1,105.16 \$1,105.16
CHECK # 057136	WELIA HEALTH					
05713 05713 CHECK # 057136	WELIA HEALTH	WATER FUND SEWER FUND	WATER ADMINISTR SEWER ADMINISTR		VIZENOR 3RD DOSE TITERS & VIZENOR 3RD DOSE TITERS &	\$70.11 \$114.39 \$184.50
CHECK # 057147	EVENSON, RICHARD & MARY	,				
05714 CHECK # 057147	7 EVENSON, RICHARD & EVENSON, RICHARD & MARY			Undistributed Receipts	REFUND OVERPYMT-355 WAT	\$3.25 \$3.25
CHECK # 057148	FELGER, MATT					
05714 05714 05714 CHECK # 057148	FELGER, MATT FELGER, MATT	ELECTRIC FUN	GENERATION & PO GENERATION & PO ELECTRIC DISTRIBU	Uniforms Uniforms Meetings, Training, &	BOOTS CLOTHING OVERHEAD SCHOOL EXPENSES	\$138.80 \$294.89 \$149.61 \$583.30
CHECK # 057149	HOSLEY, CLAYTON					
057149 CHECK # 057149	HOSLEY, CLAYTON HOSLEY, CLAYTON	ELECTRIC FUN		Undistributed Receipts	REFUND DEPOSIT-230 FOREST	\$38.60 \$38.60
CHECK # 057151	ONES, CRYSTAL					
05715 CHECK # 057151	•	ELECTRIC FUN		Undistributed Receipts	REFUND DEPOSIT-425 N GROV	\$68.16 \$68.16
CHECK # 057152	KLAERS, HOWARD					
057152 CHECK # 057152	•	ELECTRIC FUN		Undistributed Receipts	DEPOSIT REFUND-620 MCLEA	\$183.91 \$183.91

	CHECK #	Search Name	Fund Descr	Dept Descr	Last Dim Descr	Comments	Amount
CHECK #	057153 LIN	NDSTROMS PAINTING					
CHECK #	057153 057153 LI	LINDSTROMS PAINTING NDSTROMS PAINTING	WATER FUND	WATER TREATMENT	Repair/Maint - Bldg &	PAINT WATER TRMT PLANT	\$8,500.00 \$8,500.00
CHECK #	057154 MA	ATTSEN, ALICE					
CHECK #		MATTSEN, ALICE ATTSEN, ALICE	ELECTRIC FUN		Undistributed Receipts	REFUND DEPOSIT-310 EVERG	\$205.68 \$205.68
CHECK #	057156 MN	I DEPT OF COMMERCE-EAP	•				
CHECK #	057156 057156 MN	MN DEPT OF COMMERC I DEPT OF COMMERCE-EAP			Undistributed Receipts	REFUND OVERPYMT-220 FAIR	\$305.05 \$305.05
CHECK #	057157 MN	I DEPT OF HEALTH					
CHECK #	057157 057157 MN	MN DEPT OF HEALTH I DEPT OF HEALTH	WATER FUND		State Water Fee	3RD QTR WATER CONNECTIO	\$2,918.00 \$2,918.00
CHECK #	057159 MF	OWER TECHNOLOGIES, IN	IC.				. ,
CHECK #	057159 057159 MF	MPOWER TECHNOLOGI POWER TECHNOLOGIES, IN		ELECTRIC DISTRIBU	Maint of GIS	GIS SOFTWARE INSTALL, TRAI	\$5,669.46 \$5,669.46
CHECK #	057162 RC	CON PAVING					
CHECK #	057162 057162 057162 RC	ROCON PAVING ROCON PAVING CON PAVING	WATER FUND WATER FUND	WATER SUPPLY WATER DISTRIBUTI	• •	WELL 4 & 5 DRIVEWAYS WATERMAIN BREAK REPAIR	\$5,000.00 \$6,000.00 \$11,000.00
CHECK #	057163 SA	Y, MARY					, ,
CHECK #	057163 057163 SA	SAY, MARY Y, MARY	ELECTRIC FUN		Undistributed Receipts	REFUND DEPOSIT-431 CENTR	\$14.90 \$14.90
CHECK #	057164 SC	HULTZ, ALEXIS					
CHECK #		SCHULTZ, ALEXIS HULTZ, ALEXIS	ELECTRIC FUN		Undistributed Receipts	REFUND DEPOSIT-431 W CEN	\$209.48 \$209.48
CHECK #	057165 SC	OTT, WILLIAM					
CHECK #		SCOTT, WILLIAM OTT, WILLIAM	ELECTRIC FUN		Undistributed Receipts	REFUND DEPOSIT-425 N GROV	\$68.15 \$68.15
CHECK #	057167 ST	ATTELMAN, TINA					
CHECK #		STATTELMAN, TINA ATTELMAN, TINA	ELECTRIC FUN		Undistributed Receipts	REFUND DEPOSIT-220 FAIR A	\$310.89 \$310.89
CHECK #	057168 ST	ULC, JEREMY					
CHECK #		STULC, JEREMY ULC, JEREMY	ELECTRIC FUN	ELECTRIC DISTRIBU	Meetings, Training, &	LINEMAN OVERHEAD SCHOOL	\$163.17 \$163.17
CHECK #	057169 TH	UL SPECIALTY CONTRACTI	NG INC				
CHECK #	057169 057169 TH	THUL SPECIALTY CONT UL SPECIALTY CONTRACTI		SEWER COLLECTION	Repair/Maint - Bldg &	MANHOLE REHAB-HOWE, MCL	\$13,100.00 \$13,100.00
CHECK #	057170 MA	TTSON, KEN					
CHECK #	057170 057170	MATTSON, KEN MATTSON, KEN	WATER FUND SEWER FUND	WATER ADMINISTR SEWER ADMINISTR	Uniforms Uniforms	SAFETY BOOTS SAFETY BOOTS	\$128.43 \$209.55
		ATTSON, KEN	TCE INC				\$337.98
CHECK #	057173 WA	ATER CONSERVATION SERVING SERVATION		WATER DISTRIBUTI	Professional Services -	ANNL WATER LEAK SURVEY &	\$2,300.00

CHECK #	Search Name	Fund Descr	Dept Descr	Last Dim Descr	Comments	Amount
CHECK # 057173 V	ATER CONSERVATION SER				COMMICTION	\$2,300.00
CHECK # 057179 N	IIDCO					, ,
057179 057179 057179 CHECK # 057179 N	MIDCO MIDCO MIDCO NIDCO	ELECTRIC FUN WATER FUND SEWER FUND	ELECTRIC ADMINIST WATER ADMINISTR SEWER ADMINISTR	Telephone Telephone Telephone	PHONE/INTERNET PHONE/INTERNET INTERNET	\$127.44 \$180.38 \$270.00 \$577.82
CHECK # 057181 N	IN MUNICIPAL UTILITIES AS	SSN				
057181 CHECK # 057181 N	MN MUNICIPAL UTILITI IN MUNICIPAL UTILITIES AS		ELECTRIC DISTRIBU	Meetings, Training, &	APPRENTICE LINEWORKER DE	\$1,750.00 \$1,750.00
CHECK # 057182 C	UADIENT FINANCE USA, IN	С				
057182 057182 057182 CHECK # 057182 C	QUADIENT FINANCE US QUADIENT FINANCE US QUADIENT FINANCE US UADIENT FINANCE USA, IN	SEWER FUND	ELECTRIC ADMINIST WATER ADMINISTR SEWER ADMINISTR	Postage Postage Postage	REFILL POSTAGE MACHINE REFILL POSTAGE MACHINE REFILL POSTAGE MACHINE	\$375.00 \$150.00 \$150.00 \$675.00
CHECK # 057184 T	OTAL CONTROL SYSTEMS,	INC.				
	TOTAL CONTROL SYSTE OTAL CONTROL SYSTEMS, 1		QUAMBA COLLECTI	Repair/Maint - Bldg &	QUAMBA INTERNET ACCESS, N	\$1,131.11 \$1,131.11
CHECK # 057185 V		-				
057185 057185 057185 CHECK # 057185 V	VERIZON WIRELESS VERIZON WIRELESS VERIZON WIRELESS ERIZON WIRELESS	WATER FUND SEWER FUND	ELECTRIC ADMINIST WATER ADMINISTR SEWER ADMINISTR	Telephone Telephone Telephone	CELL/IPAD CELL/IPAD CELL/IPAD	\$161.03 \$48.50 \$73.27 \$282.80
CHECK # 057186 A	CE HARDWARE					4202,00
057186 057186 057186 057186 057186 CHECK # 057186 A	ACE HARDWARE ACE HARDWARE ACE HARDWARE ACE HARDWARE ACE HARDWARE CE HARDWARE		ELECTRIC DISTRIBU ELECTRIC DISTRIBU WASTEWATER TREA WASTEWATER TREA WASTEWATER TREA	Maint of Underground Maint of Substation E Cleaning Supplies Repair/Maint - Bldg & Small Tools & Equipm	LOCATOR BATTERY & PAINT DISTILLED WATER FOR SUBST LYSOL & SOAP GAS METER BATTERIES SAW BLADE SET	\$30.97 \$10.74 \$27.54 \$13.99 \$15.99 \$99.23
CHECK # 057188 A	RAMARK					
057188 CHECK # 057188 A	ARAMARK RAMARK	SEWER FUND	WASTEWATER TREA	Other Operating Suppl	WWTP RUGS	\$98.51 \$98.51
CHECK # 057190 B	EAUDRY PROPANE					
057190 CHECK # 057190 B	BEAUDRY PROPANE EAUDRY PROPANE	ELECTRIC FUN	GENERATION & PO	Landfill Gen Exp	LFG OIL	\$5,234.00 \$5,234.00
CHECK # 057193 C	INTAS					
057193 CHECK # 057193 C	CINTAS INTAS	ELECTRIC FUN	GENERATION & PO	Other Operating Suppl	MATS, MOPS	\$52.82 \$52.82
CHECK # 057195 D	AKOTA SUPPLY GROUP INC					
057195 057195 057195 057195 CHECK # 057195 D	DAKOTA SUPPLY GROUP DAKOTA SUPPLY GROUP DAKOTA SUPPLY GROUP DAKOTA SUPPLY GROUP AKOTA SUPPLY GROUP INC	ELECTRIC FUN ELECTRIC FUN ELECTRIC FUN	ELECTRIC DISTRIBU ELECTRIC DISTRIBU	Maint of Underground Maint of Underground Maint of Overhead Lin Maint of Underground		\$4,683.57 -\$2,656.69 \$313.54 \$313.53 \$2,653.95
CHECK # 057196 D						ψεινουνου

CHE6	CK Search Name	Fund Descr	Dept Descr	Last Dim Descr	Comments	Amount
0571 0571 0571	96 DGR ENGINEERING 96 DGR ENGINEERING	ELECTRIC FUN	ELECTRIC DISTRIBU ELECTRIC DISTRIBU	Engineering Engineering Professional Services -	NEW HIGH SCHOOL ENGINEER 2021 POLE REPLACEMENT	\$59.00 \$198.00 \$4,469.60
	6 DGR ENGINEERING 7 EAST CENTRAL ENERGY-ECE	SERV				\$4,726.60
0571 0571 0571 0571	97 EAST CENTRAL ENERGY 97 EAST CENTRAL ENERGY 97 EAST CENTRAL ENERGY	ELECTRIC FUN ELECTRIC FUN ELECTRIC FUN ELECTRIC FUN	ELECTRIC DISTRIBU ELECTRIC DISTRIBU	ECE Services ECE Services	AUG TOLL FREE CHARGES SEPT DISPATCH SERVICES SEPT LABOR & EQ URD WINDOW TYPE CT'S FOR	\$4.67 \$197.67 \$537.00 \$514.17 \$1,253.51
CHECK # 05719	B EAST CENTRAL ENERGY-ELE					
0571 CHECK # 05719	98 EAST CENTRAL ENERGY 8 EAST CENTRAL ENERGY-ELE		SEWER LIFT STATIO	Electricity	ELECTRICITY	\$109.44 \$109.44
CHECK # 05720	I FERGUSON WATERWORKS					
0572 0572 0572 0572 0572 0572	FERGUSON WATERWORFERGUSON WATERWORFERGUSON WATERWORFERGUSON WATERWOR	WATER FUND WATER FUND WATER FUND WATER FUND	ELECTRIC DISTRIBU WATER DISTRIBUTI	Maint of Underground Inventory Materials/S Inventory Materials/S Inventory Materials/S Inventory Materials/S Repair/Maint - Bldg &	ELECTRIC MARKING PAINT ERT WATER METERS FOR QUA WATER METER & FLANGE KIT 12 WATER METERS ERT WATER METERS WATE DISTR COUPLINGS	\$108.00 \$613.29 \$1,064.71 \$2,400.00 \$613.29 \$2,437.40
	2 FREEDOM MAILING SERVICE	C TAIC				\$7,236.69
0572 0572 0572 0572 0572 0572 0572	92 FREEDOM MAILING SER 92 FREEDOM MAILING SER	ELECTRIC FUN ELECTRIC FUN ELECTRIC FUN WATER FUND WATER FUND SEWER FUND		J.	NEWSLETTER BE BRIGHT FLYERS BILL PROCESSING BILL PROCESSING NEWSLETTER NEWSLETTTER BILL PROCESSING	\$10.32 \$22.93 \$473.84 \$236.93 \$5.16 \$5.16 \$236.93
CHECK # 05720	2 FREEDOM MAILING SERVICE	S INC			-	\$991.27
0572 0572 0572		ELECTRIC FUN WATER FUND SEWER FUND	WATER DISTRIBUTI		SEPT LOCATES	\$78.98 \$78.97 \$78.97 \$236.92
	FIGRAINGER, INC					
0572 0572 CHECK # 05720	, -		GENERATION & PO ELECTRIC DISTRIBU	Maint of Structure Line Transformer Exp	BOILER RPR PARTS TRANSFORMER GUARDS	\$42.89 \$88.93 \$131.82
CHECK # 05720	GRANITE CITY JOBBING					
0572 CHECK # 05720	D5 GRANITE CITY JOBBING GGRANITE CITY JOBBING	ELECTRIC FUN	ELECTRIC ADMINIST	Energy Conservation	PUBLIC POWER WEEK OPEN H	\$84.25 \$84.25
CHECK # 05720	HAWKINS, INC					
0572 CHECK # 05720	•	WATER FUND	WATER TREATMENT	Chemicals	CHEMICALS	\$5,173.37 \$5,173.37
CHECK # 05720	3 IRBY TOOL & SAFETY					
0572	08 IRBY TOOL & SAFETY	ELECTRIC FUN	ELECTRIC DISTRIBU	Maint of Underground	URD PHASING METER	\$680.64

CHECK #	Search Name	Fund Descr	Dept Descr	Last Dim Descr	Comments	Amount
057208	-2017/03/2017/19-04-17-17-17-17-17-17-17-17-17-17-17-17-17-		ELECTRIC DISTRIBU	Maint of Overhead Lin		Amount
057208			ELECTRIC DISTRIBU	Maint of Underground	URD DISTR PARTS	\$680.65
057208			ELECTRIC DISTRIBU	Line Transformer Exp	XFRMR TESTER	\$2,517.78
057208			ELECTRIC DISTRIBU	Maint of Overhead Lin		\$559.44 \$221.00
057208			ELECTRIC DISTRIBU		OH MOUNTING BRACKETS	\$221.00
057208			ELECTRIC DISTRIBU	Misc Distribution Exp	RETURNED GLOVE COVERS	\$199.50
057208			ELECTRIC DISTRIBU	Maint of Underground	URD SECONDARY WIRE COVE	-\$31.15
057208			ELECTRIC DISTRIBU	Maint of Overhead Lin		\$501.91 \$167.56
057208			ELECTRIC DISTRIBU	Maint of Underground	URD DISTR TOOLS	
	RBY TOOL & SAFETY	222011401011	ELECTRIC DISTRIBO	Plant of onacigioana	OKO DISTR TOOLS	\$167.57 \$5,664.90
CHECK # 057209	OHNSONS HARDWARE & RI	ENTAL				. ,
057209	JOHNSONS HARDWARE	ELECTRIC FUN	GENERATION & PO	Maint of Gen Equip	ENGINE FUEL LINE RPR PARTS	\$90.96
057209	JOHNSONS HARDWARE	WATER FUND	WATER TREATMENT	Miscellaneous	PRESSURE WASHER RENTAL	\$120.00
057209	JOHNSONS HARDWARE	SEWER FUND		Repair/Maint - Bldg &	MANHOLE RPR CEMENT	\$13.96
057209	JOHNSONS HARDWARE	SEWER FUND		Repair/Maint - Bldg &	SOAP & TANK RPR PARTS	\$103.44
057209	JOHNSONS HARDWARE	SEWER FUND		Repair/Maint - Bldg &	VACTOR RPR PARTS	\$18.97
057209	JOHNSONS HARDWARE	SEWER FUND	WASTEWATER TREA	=	COVID SAMPLE BAGS & TAPE	\$38.94
CHECK # 057209	OHNSONS HARDWARE & RI	ENTAL		, , ,		\$386.27
CHECK # 057211	CADLEC EXCAVATING					
057211	KADLEC EXCAVATING	WATER FUND	WATER DISTRIBUTI	Repair/Maint - Bldg &	BACKHOE HOWE AVE FOR WA	\$390.00
CHECK # 057211	(ADLEC EXCAVATING			•		\$390.00
CHECK # 057212	(ANABEC CO AUDITOR/TRE/	ASURFR				•
057212	,			Accounts Daymele	CENTELINED ALL ELEDOVALO	
	(ANABEC CO AUDITOR/TREA			Accounts Payable	SEPTEMBER JAIL ENERGY MG	\$545.00 \$545.00
CHECK # 057214	(WIK TRIP - GAS PURCHASE	S				,
057214	KWIK TRIP - GAS PURC	ELECTRIC FUN	GENERATION & PO	Landfill Gen Exp	FUEL	\$27.17
057214	KWIK TRIP - GAS PURC	ELECTRIC FUN	GENERATION & PO	Motor Fuels	FUEL	\$27.18
057214	KWIK TRIP - GAS PURC	ELECTRIC FUN	ELECTRIC DISTRIBU	Truck Expense	FUEL	\$312.81
057214		WATER FUND	WATER DISTRIBUTI	Motor Fuels	FUEL	\$157.10
057214	KWIK TRIP - GAS PURC	WATER FUND	WATER DISTRIBUTI	Motor Fuels	FUEL	\$6.11
057214	KWIK TRIP - GAS PURC	SEWER FUND	SEWER COLLECTION		FUEL	\$312.12
057214	KWIK TRIP - GAS PURC	SEWER FUND	WASTEWATER TREA		FUEL	\$41.88
CHECK # 057214	(WIK TRIP - GAS PURCHASE				· O hate	\$884.37
CHECK # 057215	OCATORS & SUPPLIES INC					•
057215	LOCATORS & SUPPLIES	ELECTRIC FUN	ELECTRIC DISTRIBU	Maint of Underground	LOCATOR	\$4,666.52
CHECK # 057215	OCATORS & SUPPLIES INC			J		\$4,666.52
CHECK # 057220	AN ENERGY RESOURCES CO	RP				
057220	MN ENERGY RESOURCE	ELECTRIC FUN	GENERATION & PO	Generation Exp	NATURAL GAS-GENERATION	\$60.27
057220	MN ENERGY RESOURCE	ELECTRIC FUN	GENERATION & PO	Natural Gas - Heat	NATURAL GAS-BOILER	\$203.67
057220	MN ENERGY RESOURCE	WATER FUND	WATER SUPPLY	Natural Gas - Heat	NATURAL GAS	\$20.00
057220	MN ENERGY RESOURCE	WATER FUND	WATER TREATMENT		NATURAL GAS	\$50.14
057220	MN ENERGY RESOURCE	SEWER FUND	WASTEWATER TREA		NATURAL GAS	\$55.83
CHECK # 057220 I	IN ENERGY RESOURCES CO	RP				\$389.91
CHECK # 057222 I	NORTHERN STATES SUPPLY					
057222	NORTHERN STATES SUP	ELECTRIC FUN	ELECTRIC DISTRIBU	Misc Distribution Exp	OH DISTR TOOL BAG	\$74.83
057222						\$62.54
CHECK # 057222 I	ORTHERN STATES SUPPLY				-	\$137.37
CHECK # DETECT	\\\					•

CHECK # 057224 OAK GALLERY & FRAME SHOP

CHECK #	Search Name	Fund Descr	Dept Descr	Last Dim Descr	Comments	Amount
057224	OAK GALLERY & FRAME		ELECTRIC DISTRIBU	Postage	URD TESTER RETURN SHIPPIN	\$28.88
CHECK # 057224 C	AK GALLERY & FRAME SHO	P				\$28.88
CHECK # 057225 C	FFICE DEPOT					
057225	OFFICE DEPOT	ELECTRIC FUN	ELECTRIC ADMINIST	Office Supplies	OFFICE SUPPLIES	\$14.98
CHECK # 057225 C	FFICE DEPOT					\$14.98
CHECK # 057228 C	XYGEN SERVICE CO, INC					
057228	OXYGEN SERVICE CO, I	ELECTRIC FUN	GENERATION & PO	Landfill Gen Exp	LFG NITROGEN CYLINDER REN	\$11.83
057228	OXYGEN SERVICE CO, I	ELECTRIC FUN	GENERATION & PO	Repair/Maint - Bldg &	OXYGEN CYLINDER RENTAL	\$27.60
057228	OXYGEN SERVICE CO, I	ELECTRIC FUN		Maint of Substation E	SUBST CYLINDER RENTAL	\$47.87
057228 CHECK # 057339.0	OXYGEN SERVICE CO, I	WATER FUND	WATER DISTRIBUTI	Repair/Maint - Bldg &	CARB DIOX CYLINDER RENTAL	\$10.50
	XYGEN SERVICE CO, INC					\$97.80
CHECK # 057229 C	UALITY DISPOSAL					
057229	QUALITY DISPOSAL		GENERATION & PO	Garbage Removal	GARBAGE	\$75.00
057229	QUALITY DISPOSAL	SEWER FUND	WASTEWATER TREA	Garbage Removal	GARBAGE	\$163.80
CHECK # 057229 C	UALITY DISPUSAL					\$238.80
CHECK # 057230 R	& G WALDHALM CONTRAC	TORS INC				
057230			ELECTRIC DISTRIBU	Maint of Underground	PLOW, BORE, TRENCH NEW U	\$26,106.28
CHECK # 057230 R	& G WALDHALM CONTRAC	TORS INC				\$26,106.28
CHECK # 057234 R	MB ENVIRONMENTAL LABS	INC				
057234	RMB ENVIRONMENTAL	WATER FUND	WATER TREATMENT	Professional Services -	LAB TESTING	\$65.00
057234	RMB ENVIRONMENTAL	SEWER FUND	WASTEWATER TREA	Professional Services -	LAB TESTING	\$1,051.00
CHECK # 057234 R	MB ENVIRONMENTAL LABS	INC				\$1,116.00
CHECK # 057239 U	PPER CASE PRINTING INK					
057239	UPPER CASE PRINTING	ELECTRIC FUN	ELECTRIC ADMINIST	Professional Services -	NEWSLETTER	\$209.15
057239	UPPER CASE PRINTING	ELECTRIC FUN	ELECTRIC ADMINIST	Energy Conservation	BE BRIGHT FLYER	\$42.34
057239	UPPER CASE PRINTING	WATER FUND	WATER ADMINISTR	Professional Services -		\$104.57
057239	UPPER CASE PRINTING	SEWER FUND	SEWER ADMINISTR	Professional Services -	NEWSLETTER	\$104.57
CHECK # 05/239 U	PPER CASE PRINTING INK					\$460.63
CHECK # 057242 V	/INDSTREAM					
057242	WINDSTREAM	SEWER FUND	SEWER ADMINISTR	Telephone	TELEPHONE	\$128.05
CHECK # 057242 V	/INDSTREAM					\$128.05
						\$586,077.03



MORA MUNICIPAL UTILITIES PUBLIC UTILITIES COMMISSION CHECK LIST

CHAIRMAN	COMMISSION MEMBER	
	IMS HAVE BEEN APPROVED FOR PAYMENT BY:	



MEMORANDUM

Date: October 18, 2021

To: Public Utilities Commission

From: Lindy Crawford, Public Utilities General Manager

Natasha Segelstrom, Administrative Services Director

RE: Proposed 2022 Budget and Utility Rates

SUMMARY

Staff prepared the proposed 2022 utility budgets for review and consideration. At this time staff is proposing no utility rate increases for 2022 for electric, water, and sewer.

BACKGROUND INFORMATION

Attached for review and consideration are the proposed 2022 utility budgets. Significant factors resulting in a proposed electric rate increase include:

Significant Expenditure changes in 2022

- 1. 2.5% COLA salary increase.
- 2. 9% health insurance increase.
- 3. An increase in workers' comp. insurance, uniforms, meetings and training, electric fuel oil, and landfill expenses.
- 4. The addition of two electric line workers. The electric plant/line supervisor is still budgeted for as well.
- 5. An increase in electric engineering expenses and overhead and underground line maintenance.
- 6. A decrease in electric professional services.
- 7. The \$190,000 transfer to the City is still budgeted for in the Electric Fund.

Significant Revenue changes in 2022

- 1. Interest, dividends and penalties continue to generate less revenue.
- 2. A slight increase in electric property and WAC and SAC revenue.

Capital Improvement Plan

In addition to the operating budget MMU has a capital improvement plan (CIP). Prior to 2020, we had not replaced some capital assets and/or equipment necessary to provide services and complete projects. Because of this we are still faced with playing "catch up". Items that are included in the CIP for 2022 are as follows:

- North Grove St. reconstruction project (not yet formally approved by the City Council)
- 4.16 kV NE Electric Feeder conversion
- Electric pole replacement project (ongoing)
- Electric overhead tree maintenance (ongoing)
- Electric service truck replacement
- WWTP aeration blower
- Main lift station pump addition

In order to keep utility rate increases at zero staff is proposing to use reserve funds from each fund.

• From Electric \$768,273 to offset costs in the electric fund.

Memorandum

- From Water \$71,794 to offset costs in the water fund.
- From Sewer \$317,325 to offset costs in the sewer fund.

OPTIONS & IMPACTS

- 1. Review and amend the 2022 proposed budget and utility rates.
 - a. Suggest areas/projects that could be increased/decreased for 2022. Increasing line items may increase utility rates. Decreasing line items does not eliminate them from future budget years. Rather, it puts more burden on future budget years resulting in larger utility rate increases in the future.
- 2. Review and recommend approval of the 2022 proposed budget and utility rates.
 - a. Formal approval may occur at this PUC meeting or it may wait until the December meeting.

RECOMMENDATIONS

Review and discuss the 2022 proposed budget, utility rates, and direct staff appropriately.

Attachments
Preliminary Budget Expenditures
Preliminary Budget Revenues
Capital Improvement Plan
Current Fund Balance Graphs

Preliminary Budget - Revenue - Utilities Current Period: October 2021

Last Dimension	2019 Amount	2020 Budget	2020 Amount	2021 Budget	2021 YTD Amount	2022 Budget	Diff From Current
FUND 651 ELECTRIC FUND						9	
Dept 49530 ELECTRIC ADMIN	\$6,093,973.90	\$5,927,828.00	\$5,562,308.13	\$6,098,216.00	\$4,863,266.70	\$6,081,050.00	-\$17,166.00
FUND 651 ELECTRIC FUND	\$6,093,973.90	\$5,927,828.00	\$5,562,308.13	\$6,098,216.00	\$4,863,266.70	\$6,081,050.00	-\$17,166.00

Preliminary Budget - Revenue - Utilities Current Period: October 2021

Last Dimension	2019 Amount	2020 Budaet	2020 Amount	2021 Budaet	2021 YTD Amount	2022 Budaet	Diff From Current
East Dimension	Amount	Duuget	Amount	buuget	Amount	Duaget	Current
FUND 652 WATER FUND							
Dept 49440 WATER ADMINIST	\$822,238.12	\$952,650.00	\$827,414.26	\$791,278.00	\$678,371.17	\$787,544.00	-\$3,734.00
FUND 652 WATER FUND	\$822,238.12	\$952,650.00	\$827,414.26	\$791,278.00	\$678,371.17	\$787,544.00	-\$3,734.00

Preliminary Budget - Revenue - Utilities Current Period: October 2021

Last Disconsion	2019	2020	2020	2021	2021 YTD	2022	Diff From
Last Dimension	Amount	Budget	Amount	Budget	Amount	Budget	Current
FUND 653 SEWER FUND							
Dept 49490 SEWER ADMINIST	\$1,208,536.27	\$1,065,400.00	\$1,136,779.21	\$1,072,725.00	\$874,446.33	\$1,075,778.00	\$3,053.00
FUND 653 SEWER FUND	\$1,208,536.27	\$1,065,400.00	\$1,136,779.21	\$1,072,725.00	\$874,446.33	\$1,075,778.00	\$3,053.00

Preliminary Budget - Revenue - Utilities
Current Period: October 2021

	2019	2020	2020	2021	2021 YID	2022	DITT From
Last Dimension	Amount	Budget	Amount	Budget	Amount	Budget	Current
	\$8,124,748.29	\$7,945,878.00	\$7,526,501.60	\$7,962,219.00	\$6,416,084.20	\$7,944,372.00	-\$17,847.00

Preliminary Budget - Expenditures - Utilities Current Period: October 2021

	2019	2020	2020	2021	2021 YTD	2022	Diff From
Last Dimension	Amount	Budget	Amount	Budget	Amount	Budget	Current
FUND 651 ELECTRIC FUND							
Dept 49510 GENERATION &	\$4,082,872.36	\$4,695,631.00	\$3,932,515.38	\$4,678,397.00	\$3,055,059.75	\$4,748,394.00	\$69,997.00
Dept 49515 LANDFILL GENE	\$98,519.96	\$101,931.00	\$90,383.76	\$99,148.00	\$68,404.59	\$123,355.00	\$24,207.00
Dept 49520 ELECTRIC DISTR	\$314,331.94	\$451,073.00	\$412,548.30	\$477,141.00	\$407,539.15	\$691,998.00	\$214,857.00
Dept 49530 ELECTRIC ADMI	\$707,265.63	\$767,278.00	\$578,764.55	\$635,759.00	\$363,376.09	\$954,576.00	\$318,817.00
FUND 651 ELECTRIC FUND	\$5,202,989.89	\$6,015,913.00	\$5,014,211.99	\$5,890,445.00	\$3,894,379.58	\$6,518,323.00	\$627,878.00

Preliminary Budget - Expenditures - Utilities Current Period: October 2021

	2019	2020	2020	2021	2021 YTD	2022	Diff From
Last Dimension	Amount	Budget	Amount	Budget	Amount	Budget	Current
FUND 652 WATER FUND							
Dept 49410 WATER SUPPLY	\$18,965.76	\$64,545.00	\$35,608.18	\$57,604.00	\$24,306.51	\$28,465.00	-\$29,139.00
Dept 49420 WATER TREATME	\$99,942.02	\$123,168.00	\$94,889.23	\$122,978.00	\$79,787.45	\$115,143.00	-\$7,835.00
Dept 49430 WATER DISTRIB	\$117,300.26	\$80,449.00	\$106,192.98	\$78,673.00	\$72,139.64	\$74,620.00	-\$4,053.00
Dept 49440 WATER ADMINIS	\$491,056.93	\$508,531.00	\$482,359.96	\$518,125.00	\$287,634.63	\$530,065.00	\$11,940.00
FUND 652 WATER FUND	\$727,264.97	\$776,693.00	\$719,050.35	\$777,380.00	\$463,868.23	\$748,293.00	-\$29,087.00

Preliminary Budget - Expenditures - Utilities Current Period: October 2021

Last Dimension	2019 Amount	2020 Budget	2020 Amount	2021 Budget	2021 YTD Amount	2022 Budget	Diff From Current
FUND 653 SEWER FUND	7.1.104.11	Judgot	74	Judget	7.1.104.11	Dadget	<u> </u>
Dept 49460 SEWER COLLECT	\$58,785.89	\$73,192.00	\$64,663.51	\$70,457.00	\$52,048.93	\$59,378.00	-\$11,079.00
Dept 49463 QUAMBA COLLEC	\$4,069.44	\$7,864.00	\$2,797.77	\$14,022.00	\$2,586.05	\$8,110.00	-\$5,912.00
Dept 49470 SEWER LIFT STA	\$61,034.91	\$41,495.00	\$38,629.65	\$43,323.00	\$25,778.27	\$56,374.00	\$13,051.00
Dept 49480 WASTEWATER T	\$346,885.86	\$328,778.00	\$287,471.67	\$318,801.00	\$162,904.79	\$259,068.00	-\$59,733.00
Dept 49490 SEWER ADMINIS	\$675,460.96	\$696,859.00	\$669,646.09	\$681,614.00	\$383,714.98	\$697,073.00	\$15,459.00
FUND 653 SEWER FUND	\$1,146,237.06	\$1,148,188.00	\$1,063,208.69	\$1,128,217.00	\$627,033.02	\$1,080,003.00	-\$48,214.00

10/07/21 12:07 PM Page 4

CITY OF MORA

Preliminary Budget - Expenditures - Utilities Current Period: October 2021

	2019	2020	2020	2021	2021 YID	2022	Diff From
Last Dimension	Amount	Budget	Amount	Budget	Amount	Budget	Current
	\$7,076,491.92	\$7,940,794.00	\$6,796,471.03	\$7,796,042.00	\$4,985,280.83	\$8,346,619.00	\$550,577.00

City of Mora, Minnesota

Capital Improvement Program

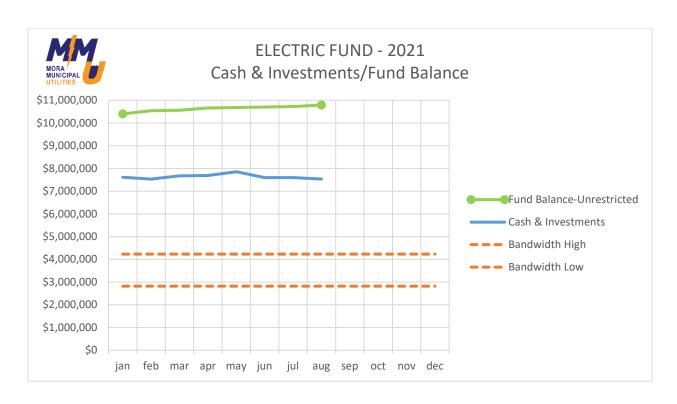
2022 thru 2026

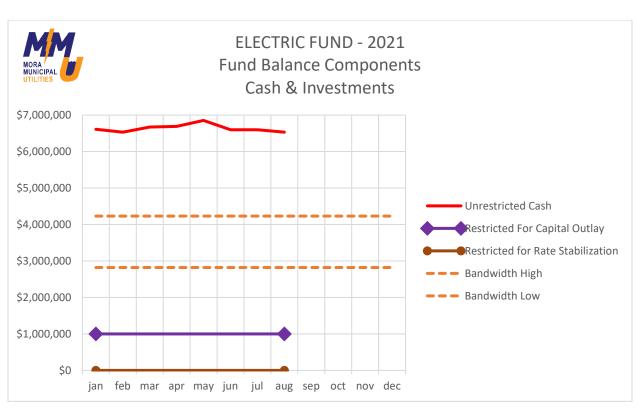
PROJECTS BY DEPARTMENT AND EXPENDITURE TYPE

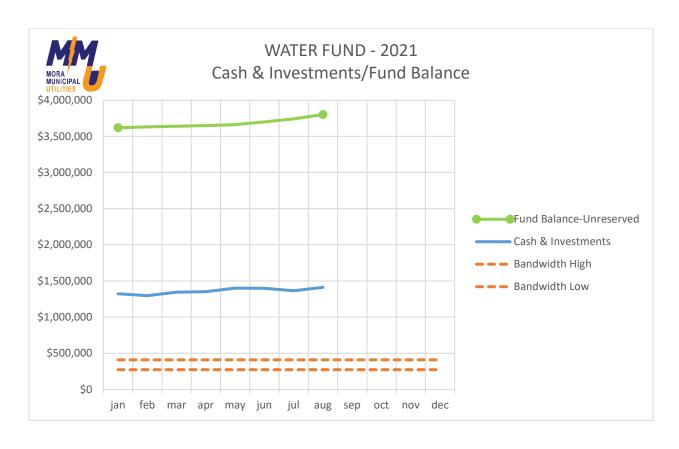
		2022	2023	2024	2025	2026	Total
					140,000		140,000
		41,000					41,000
9530-2019-04	3			38,000			38,000
9530-2019-06	4					•	150,000
9530-2019-08	3					70,000	70,000
9530-2019-10	3		30,000				30,000
9530-2020-01	1	100,000	160,000	75,000			335,000
9530-2021-03	5					50,000	50,000
9530-2021-04	2	190,000					190,000
9530-2021-05	2		2,232,500				2,232,500
9530-2021-06	2			133,000			133,000
al		331,000	2,422,500	246,000	140,000	270,000	3,409,500
al		331,000	2,422,500	246,000	140,000	270,000	3,409,50
		195,000					195,000
9000-2021-02	1		200,000				200,000
al		195,000	200,000				395,000
9440-2021-01	1		20,000				20,000
al			20,000				20,000
	4		20,000				20,000
	4			20,000			20,000
9490-2019-05	4		52,500				52,500
al			72,500	20,000			92,500
al		195,000	292,500	20,000			507,500
0000 0004 5:	4	405.000					40.50
	1	195,000	000				195,000
9000-2021-02	1		200,000				200,000
	9530-2019-08 9530-2019-10 9530-2020-01 9530-2021-03 9530-2021-04 9530-2021-06 9530-2021-06 all 9000-2021-01 9000-2021-01 9000-2021-01 9490-2019-02 9490-2019-03 9490-2019-05 al	9530-2019-03 9530-2019-04 9530-2019-06 9530-2019-08 3 9530-2019-10 3 9530-2020-01 1 9530-2021-03 9530-2021-04 2 9530-2021-05 2 9530-2021-06 2 al al 9000-2021-01 1 9440-2021-01 1 9490-2019-02 9490-2019-03 9490-2019-05 4 9000-2021-01 1 9000-2021-01 1 9490-2019-05 4 9490-2019-05 4 9490-2019-05 4	9530-2019-03 3 41,000 9530-2019-04 3 9530-2019-06 4 9530-2019-10 3 9530-2020-01 1 100,000 9530-2021-03 5 9530-2021-05 2 9530-2021-06 2 al	9530-2019-04 3 9530-2019-06 4 9530-2019-08 3 9530-2019-10 3 30,000 9530-2020-01 1 100,000 160,000 9530-2021-03 5 9530-2021-05 2 2,232,500 9530-2021-06 2 al	9530-2019-03 3 41,000 9530-2019-06 4 9530-2019-08 3 9530-2019-10 3 30,000 9530-2020-01 1 100,000 160,000 75,000 9530-2021-03 5 9530-2021-04 2 190,000 9530-2021-05 2 2,232,500 9530-2021-06 2 133,000 2,422,500 246,000 331,000 2,422,500 246,000 9000-2021-01 1 20,000 195,000 200,000 9440-2021-01 1 20,000 9490-2019-02 4 20,000 9490-2019-03 4 20,000 9490-2019-05 4 52,500 20,000 195,000 292,500 20,000 195,000 292,500 20,000	9530-2019-03 3 41,000 9530-2019-04 3 38,000 9530-2019-06 4 9530-2019-08 3 9530-2019-10 3 30,000 9530-2021-01 1 100,000 160,000 75,000 9530-2021-03 5 9530-2021-04 2 190,000 9530-2021-05 2 2,232,500 9530-2021-06 2 133,000 all 331,000 2,422,500 246,000 140,000 331,000 2,422,500 246,000 140,000 195,000 200,000 195,000 200,000 195,000 200,000 200,000 19400-2019-02 4 20,000 9490-2019-03 4 20,000 9490-2019-05 4 52,500 all 72,500 20,000 195,000 292,500 20,000 195,000 292,500 20,000	9530-2019-03 3 41,000 38,000 150,000 150,000 9530-2019-06 4 9530-2019-08 3 9530-2019-10 3 9530-2021-03 5 9530-2021-04 2 190,000 9530-2021-06 2 133,000 24,422,500 246,000 140,000 270,000 all 31,000 2,422,500 246,000 140,000 270,000

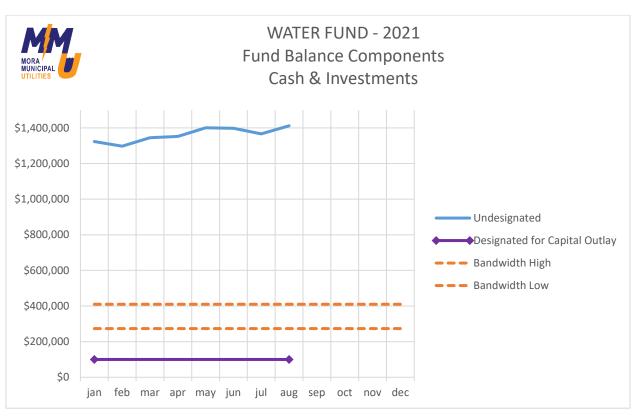
Expenditure Type

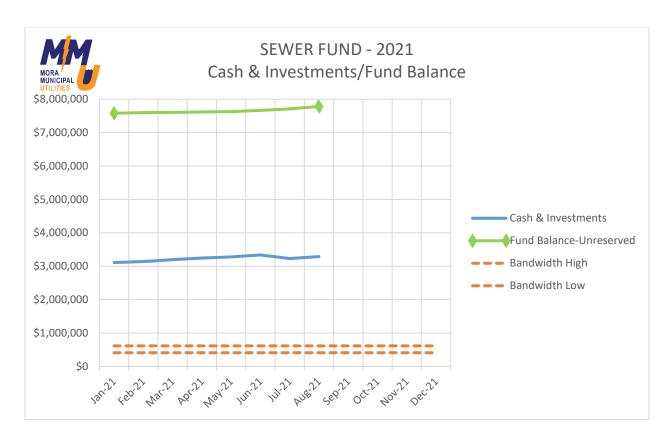
Department	Project #	Priority	2022	2023	2024	2025	2026	Total
9000 - Joint Public Works Proj Total			195,000	200,000				395,000
9490 - Sewer								
Water/Sewer Service Truck Replacement	9490-2019-02	4		20,000				20,000
Water/Sewer Service Truck Replacement	9490-2019-03	4			20,000			20,000
Water/Sewer Heavy Duty Service Truck Replacement	9490-2019-05	4		52,500				52,500
Sewer Jet/Vac Truck Replacement	9490-2019-06	3				325,000		325,000
Sewer Camera Televising Trailer Replacement	9490-2019-08	3					80,000	80,000
WWTP Cold Storage Conversion	9490-2019-10	4			110,000			110,000
Sewer Lift Station (EPC) Rehabilitation	9490-2019-12	3					150,000	150,000
Aeration Blower	9490-2020-01	3	90,000					90,000
Main Lift Station Pump Addition	9490-2021-01	1	35,000					35,000
9490 - Sewer Total			125,000	72,500	130,000	325,000	230,000	882,500
12600 - Sewer Fixed Assets Total			320,000	272,500	130,000	325,000	230,000	1,277,500
531 - Maint of Overhead Lines								
<u>9530 - Electric</u>								
Elec Dept Overhead Tree Maintenance	9530-2019-12	2	75,000	75,000	50,000	50,000	50,000	300,000
9530 - Electric Total			75,000	75,000	50,000	50,000	50,000	300,000
531 - Maint of Overhead Lines Total			75,000	75,000	50,000	50,000	50,000	300,000
500 - Capital Outlay								
9000 - Joint Public Works Proj								
Snake River Trail/Bridge Project	9000-2020-01	1			300,000			300,000
	9000-2021-01	1	1,560,000					1,560,000
Street Reconstruction Project - North Grove St	3000-2021-01	· <u> </u>						
Street Reconstruction Project - North Grove St 9000 - Joint Public Works Proj Total	3000-2021-01	_	1,560,000		300,000			1,860,000
•	3000-2021-01	_	1,560,000 1,560,000		300,000 300,000			1,860,000 1,860,000

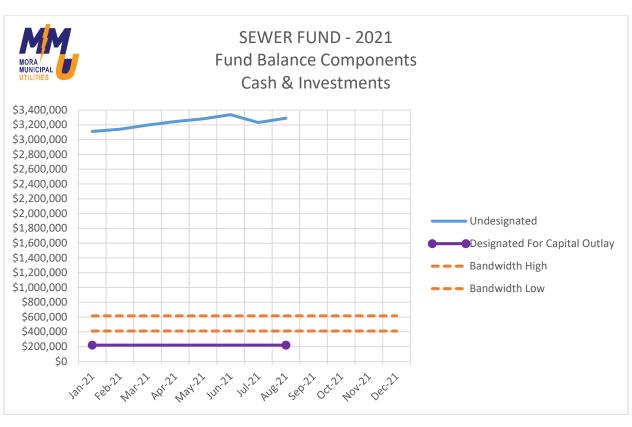














MEMORANDUM

Date: October 18, 2021

To: Public Utilities Commission

From: Lindy Crawford, Public Utilities General Manager

RE: Housing & Redevelopment Authority of Mora/City of Mora Update

SUMMARY

The PUC will receive an update regarding the Housing & Redevelopment Authority of Mora (HRA) merging with the City of Mora.

BACKGROUND INFORMATION

At their September 21, 2021 regular meeting, the City Council made a final decision not to merge the HRA with the City. At the July 20, 2021 joint PUC/Council meeting and prior to a final decision being made, the PUC authorized a contribution of \$190,000 to the City to assist with staffing costs for the merger. Without the merger, the City does not need these funds. Therefore, the PUC should consider whether or not to rescind the offer, or to consider if this may be the time to implement a Payment-in-Lieu-of-Taxes (PILOT) program similar to the liquor store subsidy to the City's General Fund.

OPTIONS & IMPACTS

- 1. Rescind the contribution offer from the City Council.
 - a. If the \$190,000 is not necessary for the purposes granted, the PUC could authorize the Chair to rescind the contribution via a written letter.
- 2. Do nothing.
 - a. The funds are scheduled to be transferred from MMU's Electric Fund to the City's General Fund in 2022. If no action is taken, the funds will be transferred as previously approved.
- 3. Consider implementing a Payment-in-Lieu-of-Taxes (PILOT) program similar to the liquor store subsidy to the City's General Fund.
 - a. While not required, it is common for public utilities and cities to have a PILOT program in place.

RECOMMENDATIONS

Review and discuss and direct staff appropriately.

Attachments

None

MORA MUNICIPAL UTILITIES SANITARY SEWER RESPONSE REPORT 2021

No.	Date	Time	Address	City sewer back-up	Home Sewage Back-up	Manholes Clear	Comments
1	Thursday, January 14, 2021	3:20 PM	847 Howe Ave	yes	No	No	Checking issue with manhole and found it to be backed up. Jetted clear. No one affected at this time.
2	Sat, January 23, 2021	3:28 PM	307 Walnut	Yes	Yes	No	Owner said there was sewage in basement. Checked downstream manhole and found line plugged. Jetted line clear. Advised owner to call city hall Monday morning. Heavy solids caused plug in line.
3	Fri, March 12, 2021	8:30 AM	600 Watkins	No	yes	yes	Home owner left email with City Hall the night before. Staff checked lines. All were clear. Advised homeowner to have service line cleaned.
4	Sun, March 28, 2021	8:50 AM	348 Watkins	No	yes	yes	Staff checked up and down stream manholes, all flowing. Advised owners to have the service line cleaned.
5	Thu, May 13, 2021	9:10 AM	812 Woodland	No	yes	Ves	Manholes clear. Tv'ed mainline, found roots and paper in homeowners service line after it was cleaned. Staff jetted and flushed to help remove paper and roots from service line after it was cleaned by contractor.
6	Fri, May 14, 2021	8:35 AM	424 McLean	No	Yes	Yes	Manholes clear. Service line plugged cause water to back up when showering and doing laundry. Advised cleaning service line.
7	Sat, June 05, 2021	9:04 AM	424 Mclean	No	Yes	Yes	Manholes clear. Service line plugged. Suggested clearing line. Work for cleaning done through lake and pines. Sivice line was televised and found broken, scheduled for repair.

8	Wed, August 11, 2021	2:15 PM	507 Morrison	No	Yes	Yes	Staff checked up and down stream manholes, all flowing. Advised owners to have the service line cleaned. Cleaner was onsite, went further down service line to finish job.
9	Sat, September 04, 2021	7:45 AM	307 McLean St.	No	Yes	Yes	Staff checked up and down stream manholes, all flowing. Issue was interior plumbing. Advised cleaning to homeowner.

JULY 1, 2021 - SEPTEMBER 30, 2021 Start Date & Time Plug Duration Charge Duration Energy (kWh) Cost							
		(approx mins)	(approx mins)	Energy (kWh)	Cost		
7/2/2021	7:22 PM	32	31	19.769	\$14.60		
7/3/2021	12:38 PM	36	35	25.4102	\$16.10		
7/5/2021	8:22 PM	17	16	11.3655	\$10.10		
7/6/2021	5:15 PM	16	16	11.466	\$10.10		
7/8/2021	12:33 PM	42	41	27.435	\$17.60		
7/9/2021	5:51 PM	23	23	9.794	\$12.20		
7/9/2021	9:35 AM	28	28	16.936	\$13.70		
7/11/2021	1:35 PM	40	39	17.275	\$17.3		
7/11/2021	11:22 AM	39	38	27.017	\$16.70		
7/14/2021	7:04 PM	13	12	26.079	\$8.9		
7/16/2021	4:51 PM	32	31	16.194	\$14.6		
7/18/2021	1:43 PM	27	27	15.832	\$13.1		
7/18/2021	12:51 PM	21	21	11.4624	\$11.6		
7/19/2021	3:41 PM	26	26	18.9578	\$13.1		
7/25/2021	11:35 AM	20	19	12.6273	\$11.0		
7/31/2021	2:16 PM	52	51	33.0872	\$20.9		
7/31/2021	8:24 AM	8	8	3.23	\$7.7		
7/31/2021	8:00 AM	20	20	13.985	\$11.0		
8/1/2021	3:10 PM	25	24	14.652	\$12.8		
8/2/2021	6:16 PM	28	27	17.3995	\$13.4		
8/3/2021	3:12 PM	22	22	14.9708	\$11.6		
8/6/2021	8:11 PM	27	26	10.429	\$13.1		
8/6/2021	3:33 PM	27	26		\$13.1		
				18.195			
8/8/2021	4:44 PM	24	24	30.6565	\$12.5		
8/8/2021	12:38 PM	29	29	13.2838	\$14.0		
8/10/2021	10:21 PM	15	14	5.9018	\$9.5		
8/10/2021	1:30 PM	31	30	15.187	\$14.3		
8/11/2021	5:39 PM	23	23	11.7368	\$12.2		
8/12/2021	7:56 PM	51	50	20.5468	\$20.3		
8/14/2021	9:10 PM	18	18	13.179	\$10.4		
8/16/2021	6:53 PM	19	19	11.494	\$11.0		
8/19/2021	5:43 PM	27	27	12.23	\$13.4		
8/20/2021	4:56 PM	16	15	10.9985	\$9.8		
8/21/2021	5:37 PM	50	50	30.1255	\$20.3		
8/22/2021	5:07 PM	24	24	14.6718	\$12.5		
8/27/2021	4:58 PM	23	22	11.2575	\$12.2		
8/28/2021	12:13 PM	63	62	33.6592	\$23.9		
8/29/2021	3:58 PM	20	19	14.2338	\$11.0		
8/29/2021	9:53 AM	87	86	38.2288	\$31.4		
8/30/2021	12:35 PM	42	41	29.9192	\$17.6		
8/31/2021	7:13 PM	13	13	6.789	\$8.9		
8/31/2021	12:19 PM	21	20	13.3318	\$11.3		
9/3/2021	6:21 PM	19	19	10.373	\$11.0		
9/3/2021	5:54 PM	24	23	17.4462	\$12.5		
9/3/2021	4:39 PM	22	22	15.616	\$11.9		
9/4/2021	4:39 PW 4:44 PM	45	44	27.509	\$11.5		
	- 1	14	14		\$18.5		
9/4/2021	1:38 PM	48		10.283			
9/4/2021	11:58 AM		30	15.9786	\$19.4		
9/5/2021	5:18 PM	20	20	13.482	\$11.3		
9/5/2021	1:50 PM	55	52	28.5257	\$21.5		
9/6/2021	4:56 PM	15	15	10.044	\$9.8		
9/10/2021	10:24 AM	24	24	9.6472	\$12.5		
9/11/2021	6:06 PM	29	29	20.0675	\$14.0		
9/12/2021	3:17 PM	44	44	16.513	\$18.5		
9/13/2021	5:26 PM	37	37	35.4388	\$16.4		
9/17/2021	5:52 PM	49	49	34.6562	\$20.0		
9/19/2021	2:35 PM	53	52	37.3328	\$20.9		
9/20/2021	4:06 PM	27	27	15.33	\$13.4		
9/25/2021	12:11 PM	85	69	32.6525	\$30.5		
9/30/2021	2:09 PM	53	52	31.5285	\$20.9		

Quarterly Total	31.35	30.25	1113.42	\$873.30
	Hours	Hours	kWh	Cost

10% to ZEF \$785.97 to be paid to MMU

L2 EV STATION QUARTERLY USAGE REPORT								
JULY 1, 2021 - SEPTEMBER 30, 2021								
Start Date & Time		Plug Duration	Charge Duration	Energy (kWh)	Cost			
Start Bate t	x mile	(approx hours)	approx (hours)	Lifeigy (KVVII)	Cost			
7/2/2021	4:14 PM	1.1	1.1	12.12	\$2.19			
7/5/2021	6:18 PM	0.8	0.8	5.62	\$1.65			
7/8/2021	1:47 PM	3.1	3.1	36.35	\$6.30			
7/10/2021	12:13 PM	0.3	0.3	1.97	\$0.59			
7/11/2021	3:49 PM	0.4	0.4	2.67	\$0.80			
7/12/2021	2:12 PM	2.7	2.7	30.75	\$5.35			
7/12/2021	8:25 AM	1.1	1.1	12.46	\$2.23			
7/15/2021	8:26 AM	3.4	3.4	38.88	\$6.73			
7/16/2021	11:52 AM	1.3	1.3	5.18	\$2.69			
7/18/2021	5:00 PM	0.2	0.2	1.60	\$0.35			
7/18/2021	4:44 PM	0.1	0.1	0.25	\$0.13			
7/19/2021	8:25 AM	7.5	4.5	49.03	\$15.01			
7/28/2021	12:37 PM	0.8	0.8	5.01	\$1.56			
7/28/2021	8:54 AM	4.6	4.6	53.68	\$9.27			
7/30/2021	8:29 AM	1.9	1.9	21.95	\$3.85			
8/3/2021	3:45 PM	0.2	0.2	1.54	\$0.40			
8/4/2021	12:47 PM	3.3	3.3	38.63	\$6.70			
8/7/2021	10:30 AM	1.9	1.8	11.53	\$3.76			
8/10/2021	8:26 AM	4.2	4.2	48.20	\$8.48			
8/11/2021	6:11 PM	0.1	0.1	0.99	\$0.28			
8/13/2021	1:18 PM	3.3	2.6	29.02	\$6.50			
8/14/2021	10:00 PM	0.5	0.5	5.90	\$1.02			
8/14/2021	2:47 PM	0.1	0.1	1.55	\$0.27			
8/15/2021	5:03 PM	1.2	1.2	7.85	\$2.42			
8/15/2021	12:34 PM	0.8	0.8	8.87	\$1.62			
8/24/2021	4:01 PM	0.2	0.1	1.12	\$0.42			
9/22/2021	6:15 PM	0.5	0.4	1.78	\$0.94			
9/25/2021	5:44 PM	0.5	0.5	2.65	\$1.06			

Quarterly Total	46.3	42.1	437.1	\$92.57
	Hours	Hours	kWh	Cost

10% to ZEF \$83.31 to be paid to MMU

Utility Billing Monthly Report

Calendar Year 2021

	As of	As of	As of	As of								
Description	1/31/2021	2/28/2021	3/31/2021	4/30/2021	5/31/2021	6/30/2021	7/31/2021	8/31/2021	9/30/2021	10/31/2021	11/30/2021	12/31/2021
Total Account Balances	\$ 705,463.87	\$ 838,680.11	\$ 638,754.31	\$ 727,051.37	\$ 524,737.07	\$ 830,801.45	\$ 773,498.12	\$ 875,394.16	\$ 829,150.07			
Current Period	\$ 550,107.03	\$ 669,489.60	\$ 484,941.07	\$ 594,147.47	\$ 387,789.93	\$ 690,118.05	\$ 628,937.31	\$ 726,993.67	\$ 665,896.60			
1 Period Overdue	\$ 29,860.88	\$ 37,597.29	\$ 31,120.64	\$ 18,432.55	\$ 30,218.69	\$ 24,473.90	\$ 25,044.75	\$ 22,860.76	\$ 33,365.29			
2 Periods Overdue	\$ 8,883.94	\$ 16,142.17	\$ 8,959.81	\$ 10,881.69	\$ (381.13)	\$ 11,405.16	\$ 6,611.86	\$ 5,803.05	\$ 5,234.54			
3 Periods Overdue	\$ 116,610.92	\$ 115,451.05	\$ 113,732.79	\$ 103,589.66	\$ 107,109.58	\$ 104,585.98	\$ 112,869.35	\$ 119,736.68	\$ 124,594.26			
Total Penalty Balances on Accounts	\$ 8,647.92	\$ 10,826.67	\$ 6,257.44	\$ 6,504.45	\$ 7,606.26	\$ 8,447.95	\$ 10,694.29	\$ 13,571.98	\$ 16,646.77			
Past Due/Disconnection Notices Mailed (customer 30 days or more past due and missed payment on arrangements) *	55	51	73	53	53	58	52	51	48			
Utility Disconnects	2	0	4	2	6	8	10	3	3			
Missed Payments on Payment Agreement	2	0	2	1	3	1	1	1	1			
No Response to Past Due/Disc Notice/Door Tag	0	0	2	1	3	7	9	2	2			

^{*} Does not include Quamba residents and water only accounts.

COMMENTS:

Credit balance for '3 Periods Overdue' is due to pre-payment on accounts, energy assistance, and a solar connection credits.

Quarterly Utility Account Adjustments Report For Adjustments \$50.00 or higher

July 1, 2021 – September 30, 2021

DATE	SERVICE	QTY	AMOUNT	NOTES
MM YYYY				
	No new adjustments to report			